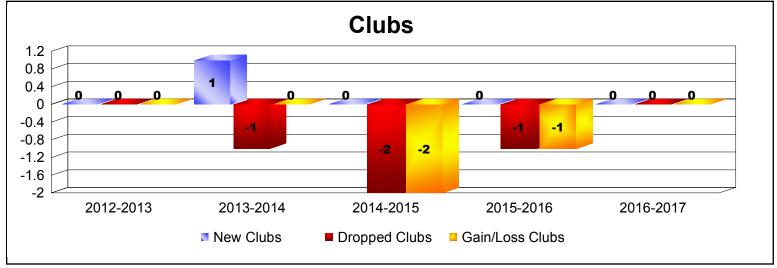
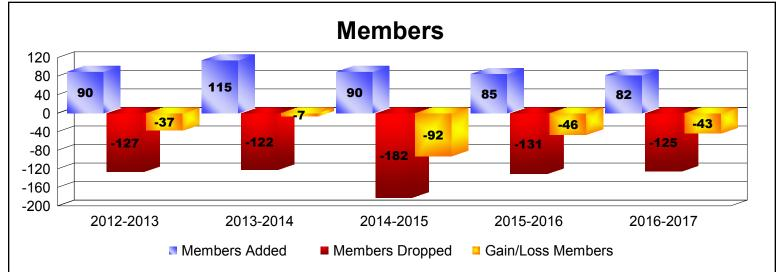
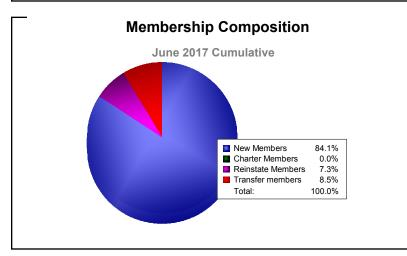
District 14 D

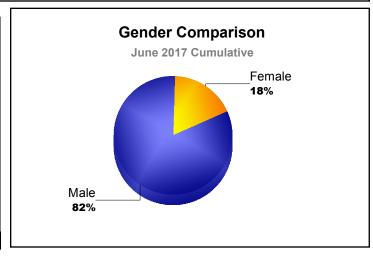
As of June 2017 Cumulative

Year	New Clubs	Dropped Clubs	Gain/ Loss Clubs	New Members	Charter Members	Reinstate Members	Transfer Members	Total Member Added	Total Members Dropped	Gain/ Loss Members
2012-2013	0	0	0	79	0	6	5	90	-127	-37
2013-2014	1	-1	0	84	20	2	9	115	-122	-7
2014-2015	0	-2	-2	73	1	2	14	90	-182	-92
2015-2016	0	-1	-1	75	0	1	9	85	-131	-46
2016-2017	0	0	0	69	0	6	7	82	-125	-43
Average	0	-1	-1	76	4	3	9	92	-137	-45









MBR0065 Page 1 of 1 7/21/2017 12:48:25PM